

2016-2017





Table of Contents

Overview of AP Opportunity Program Replacement Funding 2016-2017 Post a Project Funding Timeline Need Help? Learn More About DonorsChoose.org

What is the AP Opportunity Program?

Michael & Susan Dell Foundation	The College Board	2	DonorsChoose.org
 \$1.2M to College Board 	 Acts as primary contact for schools and teachers 		 Teachers use DonorsChoose. org to request classroom materials.

Program Overview



Belief

All students who are academically ready for the rigor of the Advanced Placement Program (AP)— regardless of their location, background, or socioeconomic status—have a right to fulfill that potential.

Goals

- To expand access to the AP Program for lowincome students
- To start 150 new AP courses in 70 schools with a minimum of 10 students in each class
- Enroll 9,000 students during the 2014-2017 academic school years

Replacement Funding for 2016-2017

Replacement Funding Amount



You should have received an email from your College Board AP Opportunity Program Outreach representative (Jenny Carter or Carol Rose). This email gave you the details of your Replacement Funding and how much you have to spend on your project. If you do not have this information, please contact Jenny Carter (jcarter-nonemp@collegeboard.org) or Carol Rose (crose-nonemp@collegeboard.org).

Log in to your DonorsChoose.org Account



- 1. Go to <u>www.donorschoose.org</u>.
- 2. Login to your account using the same login credentials you used last year.

If you are a new to DonorsChoose.org and do not already have an account, please see the following pages for new account set up instructions.

If you are new to DonorsChoose.org: How to Create an Account



- 1. Go to <u>www.donorschoose.org/teachers</u>.
- 2. Click the "Get Started" button.
- 3. Complete the sign-up process. (This only takes 10-15 minutes.)

Helpful Hints:

When signing up, it is important that you use the same email address you provided to the College Board AP Opportunity Program Outreach team (Jenny Carter or Carol Rose) to create your account. If you are unsure which email address to use, please contact them directly.

If you can't find your school, try any alternate versions of your school name and make sure your zip code is correct.

Post a Project

Brainstorm Your Project



What does your classroom need? Think of the resources that would improve your students' learning environment and experience.

What have your fellow teachers done? Search <u>fully-funded projects</u> in your state,

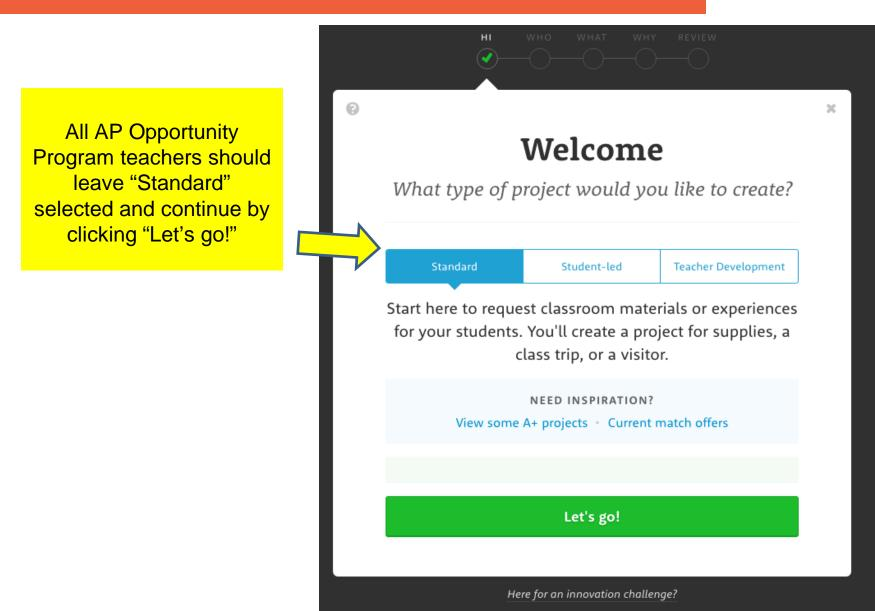
grade level, or subject area.

Steps to Posting a Project



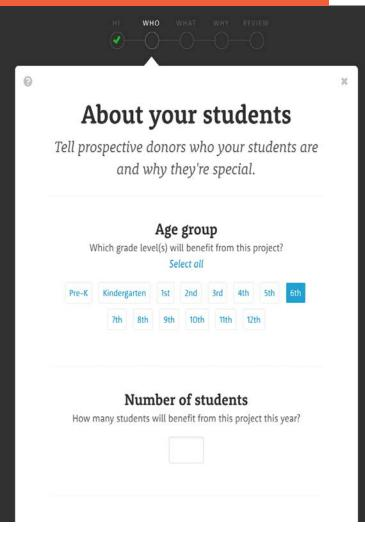
- 1. Sign in to your teacher account
- 2. Click the "Create a Project" button
- 3. Follow the instructions to complete the fivestep submission process:
 - Part 1: Hi
 - Part 2: Who
 - Part 3: What
 - Part 4: Why
 - Part 5: Review

Part 1: Hi | Choose the Project Type



Part 2: Who | Tell Us About Your Students

Our partners and donors love to read about what makes your students special. These details help our partners understand the full impact of their donations.



Part 3: What | What does your classroom need?

Choose your materials and add them to your cart. Each vendor has a slightly different platform and user experience.

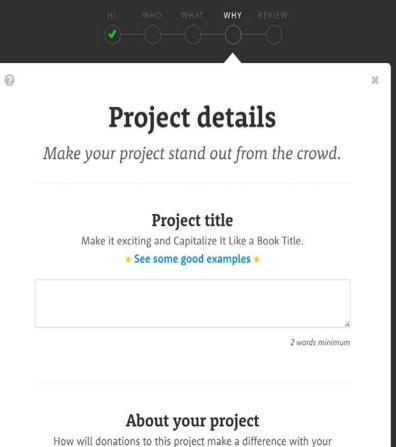
The project cost EXCLUDING donation to support DonorsChoose.org needs to be UNDER your funding allotment.

Not sure which vendor has your materials? Check our <u>list</u> of commonly requested items for suggestions.

Go shopping What do you need for your classroom?		-			
What do you need for your classroom?		-			
			u need for vol	What do vo	
			a need for you	What do yo	
		100000000			
Supplies Class Trip Visitor(s)		Visitor(s)	Class Trip	Supplies	
This is just like online shopping! Click a link to one of	of	k a link to one o	line shopping! C	This is just like on	

Part 4: Why | Why is this Project Important?

Make your project stand out with a catchy title. Then, tell the story of your classroom. A strong narrative will make our partners and donors feel connected to you, your students, and the positive impact the completed project will have.



How will donations to this project make a difference with your students' learning? How will it improve their lives for the better?

🔸 See some good examples 🔸

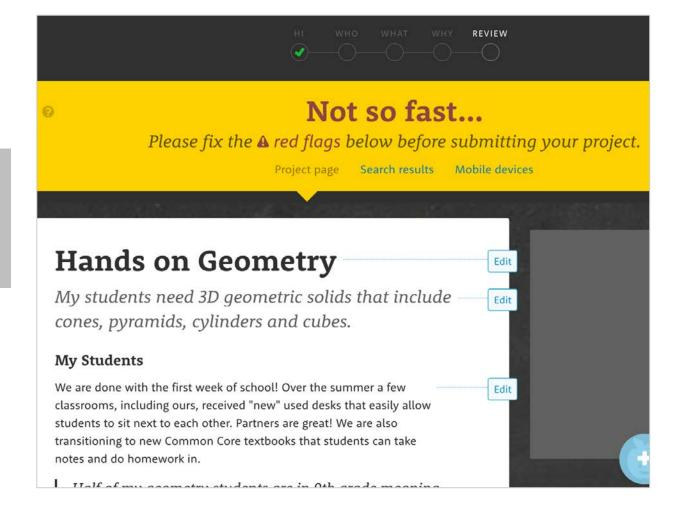
DonorsChoose.org

Part 5: Review | Edit Your Post

Review your project draft carefully and make any final edits before submitting.

Once submitted, allow 2-3 business days for the project to appear on DonorsChoose.org

REMEMBER The project cost EXCLUDING donation to support DonorsChoose.org needs to be UNDER your funding allotment.



What to expect after submitting your project





Need Help?

-

V Pro

Need Help?



We're so excited to work with you to bring essential resources to your students! If you have a question or aren't sure what to do next, please ask for a helping hand:

- Visit the <u>AP Opportunity Program Website</u>. Here you'll find a Program Overview and FAQ.
- Visit the DonorsChoose.org <u>Help Center</u> to see frequently asked questions related to your project or search for the topic you need.
- Drop us a line through our <u>online contact form</u> to get in touch with our Customer Relations team. They'll write back via email within a couple of days.
- Ask a colleague familiar with our site for advice. Our teacher community is 270,000-strong!

Final Reminders

- Please submit your College Board survey as soon as possible.
- When working on your DonorsChoose.org project, please make sure that your "project total cost excluding optional donation to DonorsChoose.org" is under your funding allotment.
- Thank you for all that you do!

About DonorsChoose.org

Learn more about DonorsChoose.org



- Any public school teacher can post a project on DonorsChoose.org to be funded by outside donors.
- If you would like to order classroom materials above and beyond your AP Opportunity Program Replacement Funding, you can post a project for outside funding.
- If you have colleagues who would like to benefit from DonorsChoose.org, you can direct them to post their own projects for outside funding.



Our Mission

Engage the public in public schools by giving people a **simple**, **accountable**, **and personal way** to address educational inequity





Our Vision

A nation where children in every community have the tools and experiences needed for an excellent education

You ask.

Teachers create project requests for resources their students need to learn. Each project is carefully vetted.



Donors choose.

Anyone can choose a project to support. When a project is funded, our team purchases the materials and sends them to the classroom.

Students learn.

The teacher who posted the funded project sends photos, a thank-you letter, and a cost report to donors. Donors giving \$50+ also receive handwritten student thank-yous.

Impact to Date



Dollars raised \$430,000,000+



Students helped 18,650,000+

Teachers with projects funded 294,000+

Projects funded 740,000+



Schools participating 68,000+



Supporters **2,100,000+**

Our current impact to date is always available at donorschoose.org/impact



What Teachers Say



When I had my first project funded, it was indescribable. I wish someone had told me how easy it was, how beneficial it would be for my students, and that people DO want to help our students and our schools.

-Danielle 2nd grade, Pennsylvania

Folks and foundations come out of the woodwork and see to it that your students get what they need. This still feels magical to me.

-Dave High school humanities, Michigan

I'm always the most excited when I see my kids react to receiving new materials The way their eyes light up like it's Christmas—is absolutely amazing.

-Sydney 2nd grade, Florida

A Trustworthy Partner



DonorsChoose.org has received the highest possible Charity Navigator rating (for sound fiscal management, accountability, and transparency) over each of the last 7 years, an honor reached by only 2% of the organizations ranked.

