AP® BIOLOGY 2014 SCORING GUIDELINES

Question 2

Mammalian milk contains antibodies that are produced by the mother's immune system and passed to offspring during feeding. Mammalian milk also contains a sugar (lactose) and may contain proteins (protein A, protein B, and casein), as indicated in the table.

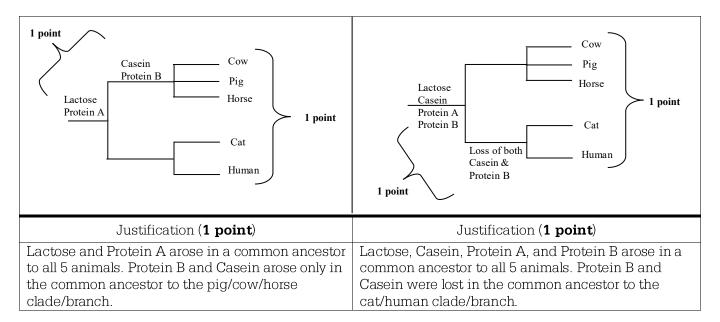
MILK COMPONENTS IN DIFFERENT MAMMALS

Character	Cat	Cow	Horse	Human	Pig
Lactose	+	+	+	+	+
Protein A	+	+	+	+	+
Protein B	_	+	+	_	+
Casein	_	+	+	ı	+

⁺ indicates the presence of the character, and – indicates the absence of a character

(a) Using the data in the table, **construct** a cladogram on the template provided to indicate the most likely evolutionary relationships among the different mammals. **Indicate** on the cladogram where each of the characters most likely arose in the evolutionary process, and **justify** the placement of the characters on the cladogram. (**3 points maximum**; LO 1.18, 1.19)

NOTE: Points are earned in one column only.



AP® BIOLOGY 2014 SCORING GUIDELINES

Question 2 (continued)

(b) Describe FOUR steps in the activation of the mother's specific immune response following exposure to a bacterial pathogen. Predict how the mother's immune response would differ upon a second exposure to the same bacterial pathogen a year later. (5 points maximum: LO 2.29).

Description (1 point each; 4 points maximum)

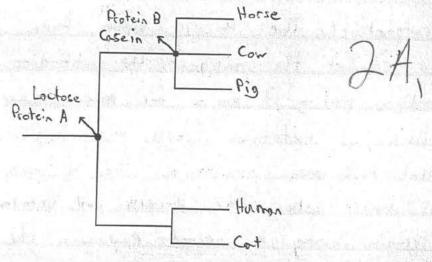
- Endocytosis of antigen by dendritic cell/macrophage/B-cell
- Degradation of antigen
- Antigen complexed with MHC molecule
- Presentation of antigen on surface of cell
- Recognition of antigen on surface of antigen presenting cell by (helper) T-cell
- Activation of signal transduction mechanism in T-cell
- Activation of (helper) T-cell
- (Helper) T-cells release chemicals that recruit/activate B-cells
- Antigen recognition by B-cell
- Activation of signal transduction mechanism in B-cell
- Activated B-cell or T-cell will clone itself
- Plasma cells/B-cells produce antibodies
- Antibodies recognize antigen
- Antibody binding to antigen is specific
- Memory B cells/memory helper T cells are produced

Prediction (1 point)

- Results in more rapid immune response
- Presence of memory cells
- Greater production of antibodies
- Antibodies circulate longer
- Antibodies have a greater affinity for the antigen
- (c) **Predict** the most likely consequence for a nursing infant who is exposed to an intestinal bacterial pathogen (e.g., *Salmonella*) to which the mother was exposed three months earlier. **Justify** your prediction. (**2 points maximum**; LO 4.9, 2.40, 2.36)

NOTE: Points are earned in a single row only.

Prediction (1 point)	Justification (1 point)	
Infant will be protected/not	Antibodies are passed to infant in utero/via breast milk/infant receives	
get sick	B-cells in breast milk	
Infant will become sick/die	Insufficient antibodies were transferred to the offspring/infant exposed to	
miant win become sick/die	high infecting dose of the pathogen	



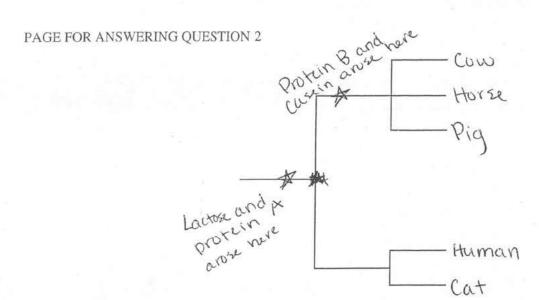
Deth Humani and cats lack Protein B and casein so they trouble be grouped together and they would have a common ancestor. The thermore Horses, Pigs and cours all possess every trait so they would be grouped together. Since all the species possess bactose and Protein A it would have to arise in a common ancestor for all the species. Therefore, Protein B and Casein would have to arise in a common ancestor to arise in the species. Therefore, Protein B and Casein would have

b.) A. mocrophage will phagocytose the pathogen it will then present the arrigen to a helper T-cell. The mocrophage will be known as an antigen presenting cell. The Mally onligen will bind to receptors on the helper T-cell. Afterwards the helper T-cell will release cytokines that will signal B-cells and Cytotoxic T-cells. This known as the humanual response (B-cells) and cell mediated response (cytotoxic T-cells)

GO ON TO THE NEXT PAGE.

respectively. The B-cells without then produce antibodies to combat the antigens. The antibodies will then climp entigens making it easier for macrophages to phagocytose them. The cytotoxic T-cells will recognize and destroy cells that have been infected by the antigen. After the antigen is dealt with some B-cells and cytotoxic T-cells will remain. During a second exposure the response would be vay quicker, and the antigen due to left over B-cells and cytotoxic T-cells that are specific to that antigen. So these cells will instantly produce antibodies and attack infected cells. The second response would be much quicker and more organized.

C) The infant would already have antibodier that were given to it by its nother via possive immunity. Then the antibodies would make it significantly posier for the mornior non-specific immune system of the infant to get rid at the antigens. Furthermore the infant could also have inherited cytotoxic T-cells, that will help destroy that cells infected by the antigen. The infant would most likely survive due to possive immunity.



2B,

A) thumans and cats were placed on the cladagram to be

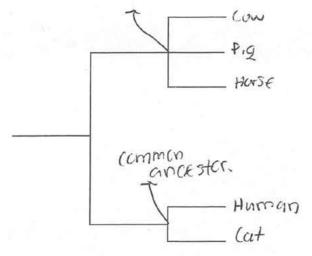
were placed at the beginning cladogram before the mammals diverged because lactose and present in the milk of all of the featured animals. Therefore, they must have arisen before the evolutionary pathways diverged. Protein B and Casein were placed after the diverged along the pathway of characters are found in cows horses, those humans or cats. Therefore it must have evolved some pathways luttonary puthogen an antigen Helper & cells will the a puthogen there

ADDITIONAL PAGE FOR ANSWERING QUESTION
B cells. B cells will then bind to the antigen and create
antibodies that fit the antigen. The water antibodies will
bind to the antigens to mark those cells for destruction.
Memory Teells will Fetter store the shape of antigen in its
"mimony" for faster destruction if the pathogen is
encountered again. A second exposure to this pathogen will
result in a much faster reaction because the memory
Tcells will recognize the pathogen's shape and immediate
Start defending the body. from the pathogen.
Start descripting the solid.
?) The infrant's immune system will likely recognize
the pathogen and target it for distruction, Because
the infant was likely inside its mother during
the mother's exposure to the pathogen, the infant's
immune system should recognite the pathogen
from when it was inside the intents
Mother.
The Trace.

PAGE FOR ANSWERING QUESTION 2

common ancester

JC,



The cow, pig, and horse are placed under because they all adogram Protein A, Protein B, and can be interred herse are genetical However, when looking they could be evalu ave pages Share

to the presupple of those proteins.

Intespense to a bacterial pa ep consists

ADDITIONAL PAGE FOR ANSWERING QUESTION 2
c) The infants adaptive immunity uill
Kick in . Similar to how a vaccine works
the infants kody will create memory Tor
B cells that will recognize the intestinal
pathogen more quickly because it was introduced
pathogen more quickly because it was introduced as a weak strain first by the mothers
Oreast mith
0.10012(111)110

AP® BIOLOGY 2014 SCORING COMMENTARY

Question 2

Ouestion 2 was written to the following Learning Objectives in the AP Biology Curriculum Framework: 1.18, 1.19, 2.29, 2.36, 2.40, 4.9

Overview

Ouestion 2 focuses on the evolutionary history of mammals and on the role of the immune system in responding to infection by a specific pathogen. The question asks students to use the presence or absence of derived characters in milk to construct a cladogram indicating the evolutionary relationships of the mammals. Students were asked to justify the placement of the derived characters on the cladogram. Students were then asked to describe the activation of the immune system in response to the infection. Finally, students were asked to predict the most likely consequence for a nursing infant who is exposed to a pathogen to which the mother was exposed three months earlier and to justify their prediction with evidence.

Sample: 2A Score: 10

The response for Sample 2A earned 1 point in part (a) for constructing the cladogram. The response earned 1 point for indicating the position of each of the four derived characters on the cladogram. The response earned 1 point for the justification that lactose and protein A are present in all the species and therefore arose in a common ancestor of all the species, and Protein B and casein arose in a common ancestor of only the horse, cow, and pig.

In part (b) the response earned 1 point for describing endocytosis of the antigen by macrophages. The response earned 1 point for describing the presentation of the antigen on the surface of the macrophage. The response earned 1 point for describing the recognition of the antigen by the helper T cell. The response earned 1 point for describing the release of chemicals by helper T cells that signal/activate B cells. The response earned 1 point for predicting that the second exposure to the antigen results in a more rapid immune response.

In part (c) the response earned 1 point for the justification that antibodies are transferred to the nursing infant in breast milk and 1 point for predicting that the infant will be protected/not get sick

Sample: 2B Score: 8

The response in Sample 2B earned 1 point in part (a) for constructing the cladogram. The response earned 1 point for indicating the position of each of the four derived characters on the cladogram. The response earned 1 point for the justification that lactose and protein A arose in the common ancestor and are therefore present in all of the species and Protein B and casein arose only on the branch leading to the horse, cow, and pig.

In part (b) the response earned 1 point for describing the engulfment of the pathogen by an antigen presenting cell. The response earned 1 point for describing the presentation of the antigen on the surface of the antigen presenting cell. The response earned 1 point for describing the activation of B cells by signals from helper T cells. The response earned 1 point for describing that B cells produce antibodies. The response earned 1 point in part (b) for predicting that the second exposure to the antigen will result in a quicker immune response.

AP® BIOLOGY 2014 SCORING COMMENTARY

Question 2 (continued)

Sample: 2C Score: 6

The response in Sample 2C earned 1 point in part (a) for constructing the cladogram.

In part (b) the response earned 1 point for describing the endocytosis of the pathogen by macrophages. The response earned 1 point for describing the presentation of the antigen on the surface of the antigen presenting cell. The response earned 1 point for describing the recognition of the antigen by helper T cells. The response earned 1 point for describing the activation of B cells by cytokines. The response continued to describe the production of antibodies by B cells but the description points had already been earned. The response earned 1 point in part (b) for predicting that the second exposure to the antigen will result in a quicker immune response.