

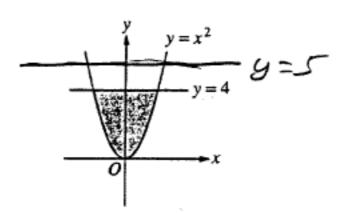
AP Calculus BC 1999 Sample Student Responses

The materials included in these files are intended for non-commercial use by AP teachers for course and exam preparation; permission for any other use must be sought from the Advanced Placement Program. Teachers may reproduce them, in whole or in part, in limited quantities, for face-to-face teaching purposes but may not mass distribute the materials, electronically or otherwise. These materials and any copies made of them may not be resold, and the copyright notices must be retained as they appear here. This permission does not apply to any third-party copyrights contained herein.

These materials were produced by Educational Testing Service (ETS), which develops and administers the examinations of the Advanced Placement Program for the College Board. The College Board and Educational Testing Service (ETS) are dedicated to the principle of equal opportunity, and their programs, services, and employment policies are guided by that principle.

The College Board is a national nonprofit membership association dedicated to preparing, inspiring, and connecting students to college and opportunity. Founded in 1900, the association is composed of more than 3,900 schools, colleges, universities, and other educational organizations. Each year, the College Board serves over three million students and their parents, 22,000 high schools, and 3,500 colleges, through major programs and services in college admission, guidance, assessment, financial aid, enrollment, and teaching and learning. Among its best-known programs are the SAT®, the PSAT/NMSQT™, the Advanced Placement Program® (AP®), and Pacesetter®. The College Board is committed to the principles of equity and excellence, and that commitment is embodied in all of its programs, services, activities, and concerns.





- 2. The shaded region, R, is bounded by the graph of $y = x^2$ and the line y = 4, as shown in the figure above.
 - (a) Find the area of R.

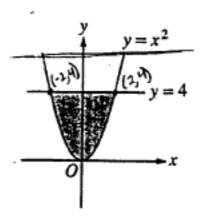
(b) Find the volume of the solid generated by revolving R about the x-axis.

$$\pi \int_{-2}^{2} 4^{2} - x^{4} dx = \pi \left[16x^{2} - \frac{1}{5}x^{5} \right]_{-2}^{2} =$$

$$51,2\pi$$

(c) There exists a number k, k > 4, such that when R is revolved about the line y = k, the resulting solid has the same volume as the solid in part (b). Write, but do not solve, an equation involving an integral expression that can be used to find the value of k.

 $-t+\int_{-2}^{2} (K-x^{2})^{2} - (K-4)^{2} dx = 51,2\pi$



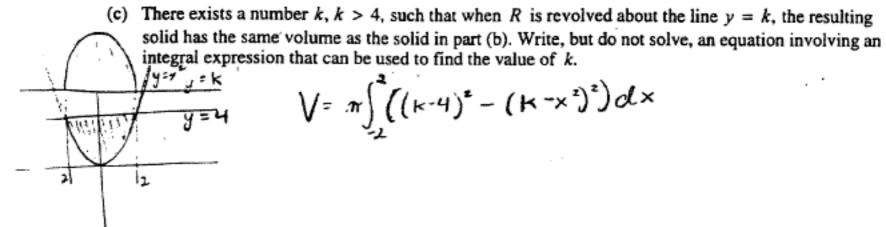
- 2. The shaded region, R, is bounded by the graph of $y = x^2$ and the line y = 4, as shown in the figure above.
 - (a) Find the area of R. $A = \int_{2}^{2} (4 - x^{2}) dx = 2 \int_{0}^{2} (4 - x^{2}) dx = 2 \left[4x - \frac{1}{3}x^{3} \right]_{0}^{2}$ $A = 2 \left(4(2) - \frac{1}{3}(2)^{3} - 20 - 0 \right) = 2 \left(8 - \frac{8}{3} \right) = \frac{32}{3}$

$$A_{R} = \frac{32}{3}$$

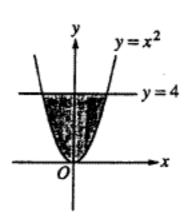
(b) Find the volume of the solid generated by revolving R about the x-axis.

$$V = 2\pi \left[16(2) - \frac{1}{5}(2)^5 - 0 - 0 \right] = 2\pi \left(32 - \frac{32}{5} \right) = \frac{256\pi}{5}$$

$$V = \frac{256 \, \pi}{5} = 160.850$$



V= m [(K-4)2 - (K-x2)2)dx



- 2. The shaded region, R, is bounded by the graph of $y = x^2$ and the line y = 4, as shown in the figure above.
 - (a) Find the area of R.

$$\int_{-2}^{2} x^{2} - 4 = \int_{-2}^{2} \frac{x^{3}}{3} - 4x + \int_{0}^{2} \frac{x^{3}}{3} - 4x = \int_{-2}^{3} \frac{3a}{3}$$

(b) Find the volume of the solid generated by revolving R about the x-axis.

(c) There exists a number k, k > 4, such that when R is revolved about the line y = k, the resulting solid has the same volume as the solid in part (b). Write, but do not solve, an equation involving an integral expression that can be used to find the value of k.

$$59.733\pi = \pi \int_{-2}^{2} (x^2 - k)^2 dx$$