

AP[®] Japanese Language and Culture 2011 Free-Response Questions

About the College Board

The College Board is a mission-driven not-for-profit organization that connects students to college success and opportunity. Founded in 1900, the College Board was created to expand access to higher education. Today, the membership association is made up of more than 5,900 of the world's leading educational institutions and is dedicated to promoting excellence and equity in education. Each year, the College Board helps more than seven million students prepare for a successful transition to college through programs and services in college readiness and college success — including the SAT* and the Advanced Placement Program*. The organization also serves the education community through research and advocacy on behalf of students, educators and schools.

© 2011 The College Board. College Board, Advanced Placement Program, AP, AP Central, SAT and the acorn logo are registered trademarks of the College Board. Admitted Class Evaluation Service and inspiring minds are trademarks owned by the College Board. All other products and services may be trademarks of their respective owners. Visit the College Board on the Web: www.collegeboard.org. Permission to use copyrighted College Board materials may be requested online at: www.collegeboard.org/inquiry/cbpermit.html.

Visit the College Board on the Web: www.collegeboard.org.

AP Central is the official online home for the AP Program: apcentral.collegeboard.com.

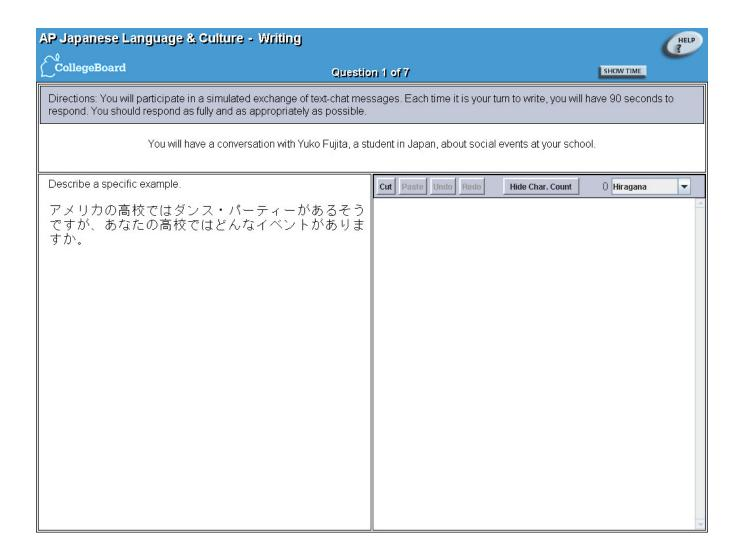
Overview

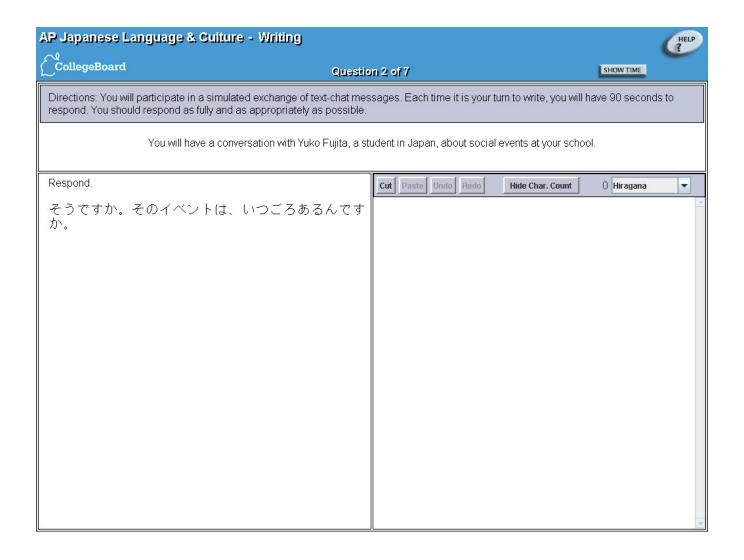
Key screen images from the free-response section of the AP Japanese Language and Culture Exam are included in this document. The actual exam includes other screens, such as message boxes and help screens, which students may view while taking the exam. On screens where the "Show Time" button appears, students have the option to display the time remaining to complete the task. The exam screens are dynamic, with changing information (e.g., audio progress bar, count-down clock), while the screen images that follow are static, representing a particular moment during the exam.

This document also includes scripts for recorded material that students heard during the exam. However, recording scripts are not provided for directions screens, where the audio portion matches verbatim the text appearing on the screen.

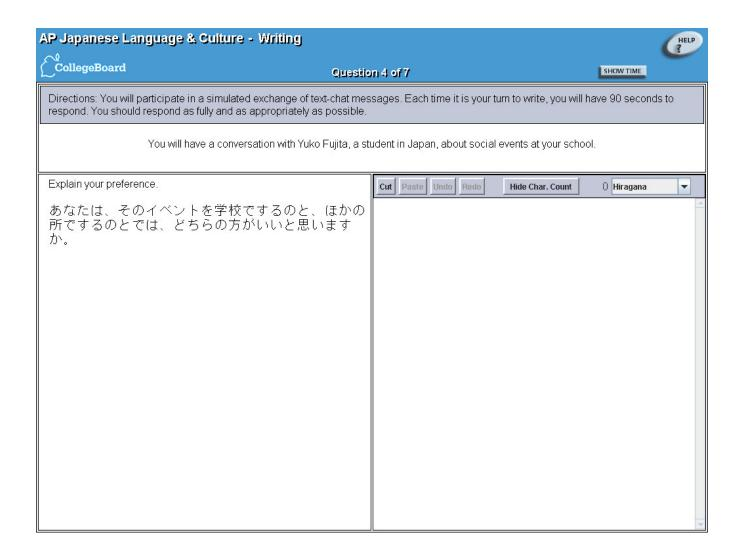


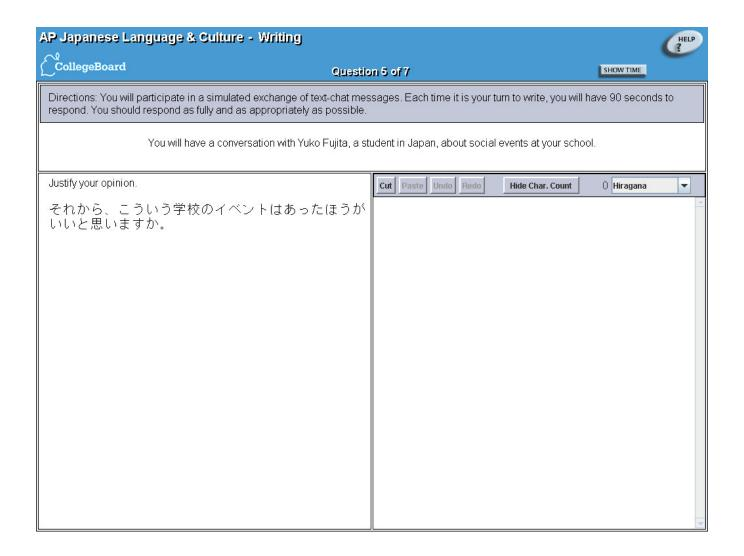






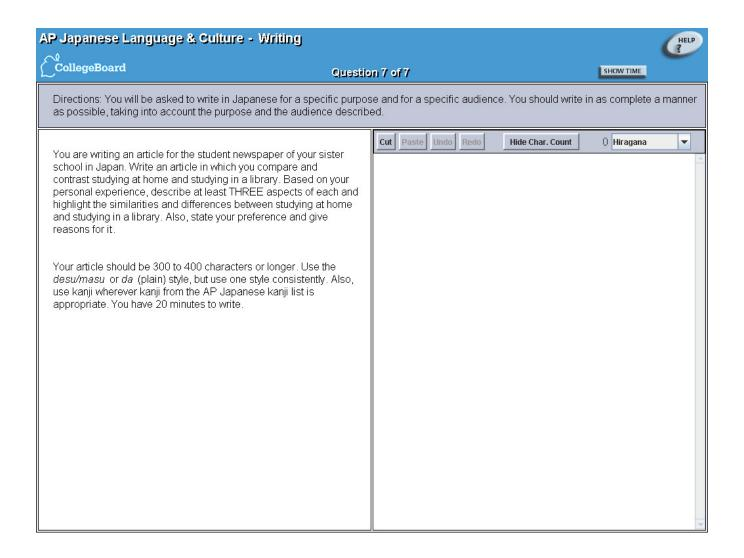


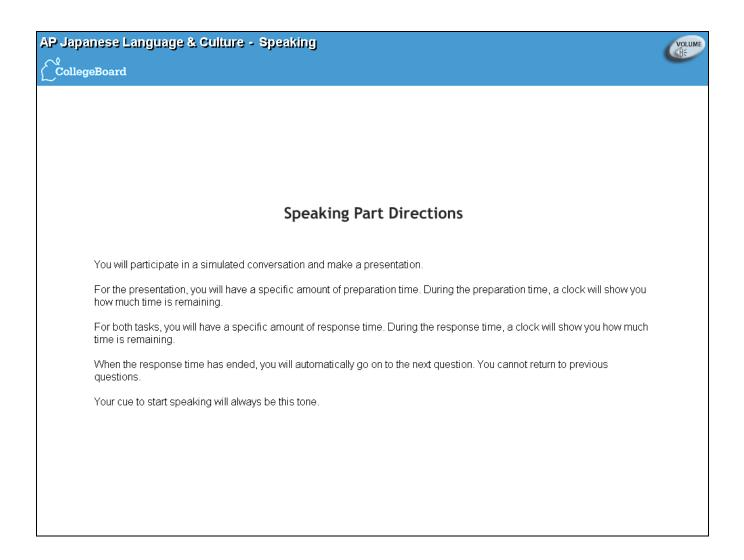


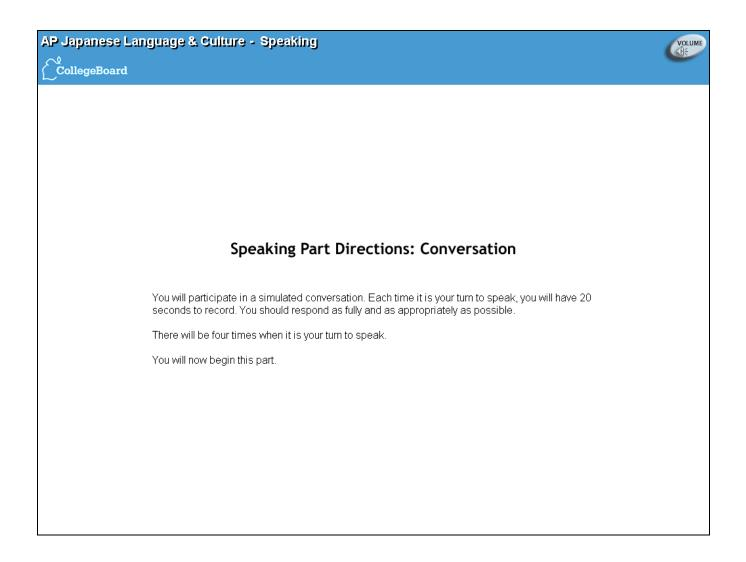


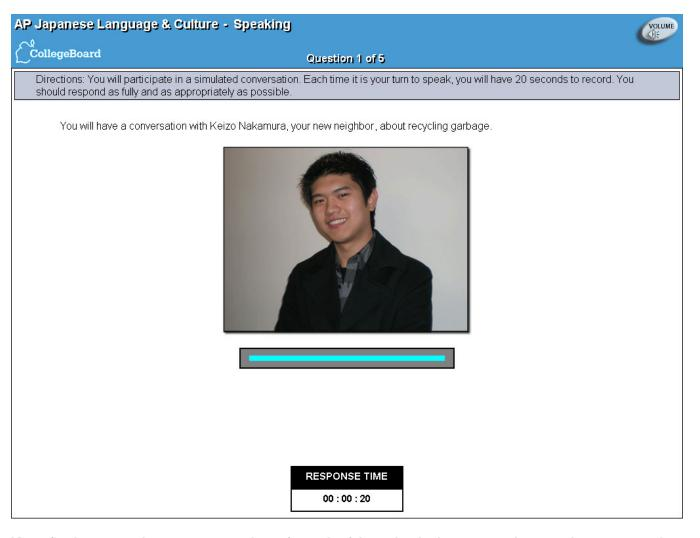












Note: Students saw the exam screen above for each of the individual questions that together compose this task. Only the screen image for the first question is shown here, but during the exam, each of the screens indicated the number of the question the students were responding to.

The following text is the recording script for the audio portion of the task shown in the previous screen image. Students heard this audio during the exam administration, but this text does not appear in the exam and is provided here for reference only.

N: You will have a conversation with Keizo Nakamura, your new neighbor, about recycling garbage.

Speaking Question 1 of 5

MA: あ、はじめまして。日本から隣に引越してきた中村です。どうぞよろしくお願いします。

[TONE]

(20 seconds)

Speaking Question 2 of 5

MA: あのう、明日はゴミの日ですよね。この町ではゴミとかリサイクルとか、どうしているんですか。

[TONE]

(20 seconds)

Speaking Question 3 of 5

MA: あのう、うちにコーラの空き缶なんかがたくさんあるんですけど、やっぱり、リサイクルした 方がいいでしょうか。

[TONE]

(20 seconds)

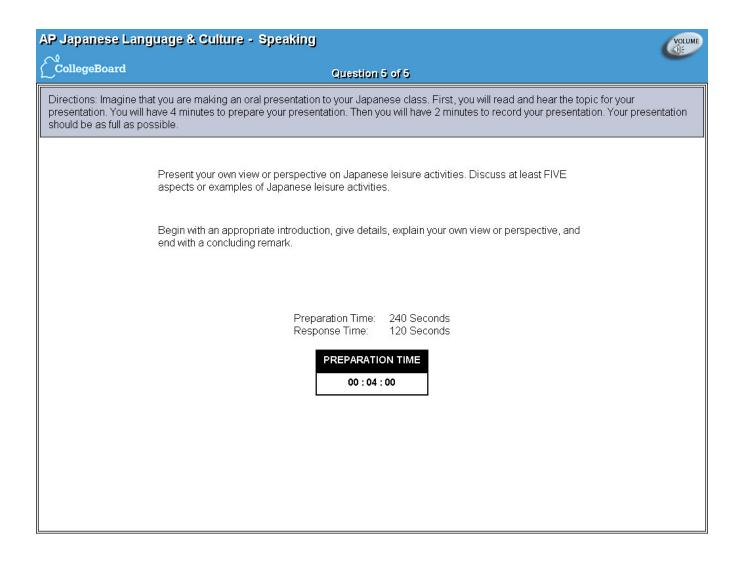
Speaking Question 4 of 5

MA: そうですか。あの、もしできれば、明日、ゴミを出す時、ちょっと手伝ってもらいたいんですけど・・・・。

[TONE]

(20 seconds)

AP Japanese Language & Culture - Speaking CollegeBoard	VOLUME ()
Constitute Don't Diversities of College Dones and the Dones and the	
Speaking Part Directions: Cultural Perspective Presentation	
Imagine that you are making an oral presentation to your Japanese class. First, you will read and hear the topic for your presentation. You will have 4 minutes to prepare your presentation. Then you will have 2 minutes to record your presentation. Your presentation should be as full as possible.	
You will now begin this part.	



The following text is the recording script for the audio portion of the task shown in the previous screen image. Students heard this audio during the exam administration, but this text does not appear in the exam and is provided here for reference only.

Speaking Question 5 of 5

N: Present your own view or perspective on Japanese leisure activities. Discuss at least FIVE aspects or examples of Japanese leisure activities.

Begin with an appropriate introduction, give details, explain your own view or perspective, and end with a concluding remark.

N: You have four minutes to prepare your presentation.

(240 seconds)

N: You have two minutes to record your presentation.

[TONE]

(120 seconds)